## EdgeMax EM90 proprietary directional loudspeaker

### **Product Overview**

Bose Professional's EdgeMax series combines highfidelity sound with unique directionality to break free of the limitations of the in-ceiling loudspeaker category. Think of EdgeMax as your "secret weapon" for directing powerful, full-range audio into rooms demanding a different approach. It sounds like a surface-mount loudspeaker, looks like an in-ceiling loudspeaker, and directs sound asymmetrically into spaces where traditional loudspeakers can't go. The EdgeMax series delivers the coverage patterns, high SPL, and frequency response of larger surface-mount loudspeakers but with a clean visual aesthetic.

Patented PhaseGuide® technology directs sound asymmetrically into the room, creating coverage found in no other loudspeaker. Choose purpose-built horizontal coverage—90 degrees for corner placement or a wider 180 degrees—ideal for both near-field and wide coverage. The result: amazing performance, directionality, and voice intelligibility that puts the EdgeMax family in a class by itself.

EdgeMax loudspeakers can be installed at the room's perimeter while still projecting sound inward for roomfilling coverage. This means fewer units required compared to typical loudspeakers. And when installed near a wall, boundary-loading delivers impressive bass impact.

The original EdgeMax models feature a deeper 9-inch (23-centimeter) backcan and 75-degree vertical coverage angle to deliver bold full-range sound and a higher SPL. The EdgeMax LP models feature a shallow 4-inch (10-centimeter) backcan and wider 80-degree vertical coverage angle for spaces with above-ceiling limitations and tighter clearances. Integrators can "mix and match" these models, particularly in challenging installations with varying dimensions and obstructions.



Applications Bars & restaurants Fitness clubs Hospitality Houses of worship Performance spaces Commercial spaces

### **Key Features**

**Patented PhaseGuide technology** evenly distributes sound throughout the space to ensure all listeners enjoy the same experience—regardless of their location

High-frequency compression driver and high-excursion woofer for exceptional audio quality and power In-ceiling installation for minimum visual impact, with fewer units required to deliver uniform sound
In-ceiling mounting near room edges and corners (75° vertical coverage and 90° horizontal coverage)
Wall-boundary loading for greater bass response and performance
2-way passive crossover with bypassable 70/100V transformer
Consistent voicing across the EdgeMax family
QuickHold spring-loaded mounting system for easy installs

Magnetically attached grille for quick access to wiring and tap settings

UL 1480A and UL 2043 safety standard compliance



# **EdgeMax EM90** proprietary directional loudspeaker

## **Technical Specifications**

EdgeMax EM90

SINGLE-LOUDSPEAKER PERFORMA	NCE							
Frequency Response (–3 dB) <sup>1</sup>	50 – 18,000 Hz							
Frequency Range (–10 dB) <sup>1</sup>	45 – 20,000 Hz							
Coverage Pattern	90° horizontal × 75° vertical (asymmetrical, 0° – 75° referenced to wall)							
AUDIO PERFORMANCE	AES Transducer Test <sup>4</sup>	Bose Professional Extended-Lifecycle Test						
Power Handling, Long-term Continuous	150 W	125 W						
Power Handling, Peak	600 W	500 W						
Sensitivity (SPL/1W @1m) <sup>2</sup>	96 dB	96 dB						
Calculated Maximum SPL @ 1 m, Continuous <sup>3</sup>	118 dB	117 dB						
Calculated Maximum SPL @ 1 m, Peak	124 dB	123 dB						
Crossover	1 kHz (passive 2-way crossover with in	ntegrated 70/100V transformer)						
Loudspeaker EQ	Presets available for music optimizat	ion						
Recommended High-pass Protection	55 Hz with minimum 12-dB/octave filter							
Overload Protection	Resistor-network power reduction with automatic reset							
Transformer Taps	70V: 2.5 W, 5 W, 10 W, 20 W, 40 W, 80 W, bypass 100V: 5 W, 10 W, 20 W, 40 W, 80 W, bypass							
TRANSDUCERS								
Low Frequency	1 × 8-in (203 mm) woofer, 1.5-in (38 m	m) voice coil						
High Frequency	1 × compression driver, 1.3-inch (33 mm) voice coil							
Nominal Impedance	$8\Omega$ (transformer bypass)							
PHYSICAL								
Enclosure Material	Engineered-plastics front baffle with integrated steel formed enclosure							
Grille	Magnetically attached micro-perforated steel, powder-coated finish, white (similar to RAL 9003), paintable, includes safety tether							
Environmental	Indoors only							
Safety	UL 1480A listed, compliant with UL 2043 for plenum-space installation							
Operating Temperature	0 °C to 50 °C (32 °F to 122 °F)							
Connectors	6-pin Euroblock connector with loop-through, front-baffle mounted							
Suspension / Mounting	(4) QuickHold spring-loaded mounting arms, (4) safety cable tabs							
Maximum Ceiling Thickness	80 mm (3.1 in)							
Ceiling Cutout & Clearance	345 mm × 345 mm (13.6 in × 13.6 in), 236 mm (9.3 in) mounting depth							
Product Dimensions (length × width × depth)	339 mm × 339 mm × 236 mm (13.4 in × 13.4 in × 9.3 in) enclosure 390 mm × 390 mm × 13 mm (15.4 in × 15.4 in × 0.5 in) grille flange, as mounted							
Net Weight, Single Loudspeaker	10.0 kg (22.0 lb) with grille							
Net Weight, Tile Bridge	1.4 kg (3.1 lb)							
Shipping Weight	12.5 kg (29.0 lb)							
Package Contents	(1) EdgeMax EM90, (1) adjustable tile bridge, (1) ceiling hole template, (1) paint shield, (1) installation guide							
Optional Accessories	Rough-in pan, ceiling tile, black grille	)						
PRODUCT CODES								
EdgeMax EM90	778844-0220 EDGEMAX EM90							
	1							

# EdgeMax EM90 proprietary directional loudspeaker

#### **EdgeMax Rough-in Pan**

PHYSICAL								
Net Weight	1.0 kg (2.2 lb)							
Package Contents	(2) EdgeMax rough-in pans, (1) installation guide							
PRODUCT CODES								
EdgeMax Rough-in Pan (1 pair) 790054-0010 EDGEMAX EM90/180 ROUGH-IN PAN PAIR								

#### **EdgeMax EMCT Ceiling Tile**

The EdgeMax Tile accessory is a ceiling tile replacement for use with the EdgeMax loudspeakers, eliminating the need to cut existing ceiling tiles and creating a flush appearance by recessing the loudspeaker grille into the tile.

	AMERICAS (24 in × 24 in)	EUROPE & ASIA PACIFIC (600 mm × 600 mm)				
PHYSICAL						
Material	Powder-coated steel; white: similar to RAL 9003, paintable					
Product Dimensions (length × width × depth)	595 mm× 595 mm × 13 mm (23.4 in × 23.4 in × 0.5 in)	605 mm × 605 mm × 13 mm (23.8 in × 23.8 in × 0.5 in)				
Net Weight	2.1 kg (4.6 lb)	2.0 kg (4.4 lb)				
Package Contents	(1) EdgeMax EMCT ceiling tile, (1) installation guide					
PRODUCT CODES						
EdgeMax EMCT Ceiling Tile	843297-0210 EDGEMAX CEILING TILE 24X24 WHT	843298-0210 EDGEMAX CEILING TILE 600X600 WHT				

#### **EdgeMax Black Grille**

The EdgeMax black accessory grille allows EdgeMax loudspeakers to be used in room designs where black is the best aesthetic match for room décor.

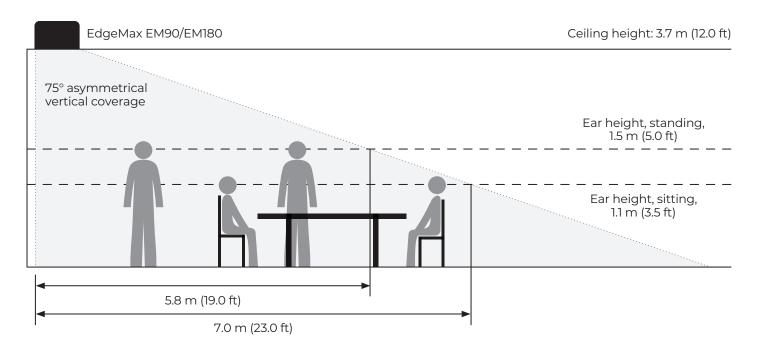
PHYSICAL							
Material & Finish	Micro-perforated steel, powder-coated finish, black, paintable						
Product Dimensions (length × width × depth)	390 mm × 390 mm ×13 mm (13.8 in × 13.8 in × 0.5 in)						
Net Weight	0.6 kg (1.3 lb)						
Package Contents	(1) EdgeMax black grille, (1) installation guide						
PRODUCT CODES							
EdgeMax Black Loudspeaker Grille	788330-0110 EDGEMAX EM90/180 BLACK GRILLE SNGL						

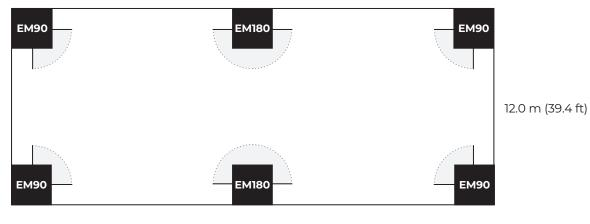
Footnotes:

Frequency response and range measured on-axis in one-eighth-space (corner-loaded) environment with recommended active EQ.

Sensitivity measured on-axis in one-eighth-space (corner-loaded) environment with recommended active EQ.
 Maximum SPL calculated from sensitivity and power handling specifications, exclusive of power compression.
 AES standard 2-hour duration with IEC system noise.
 Bose Professional extended-lifecycle test using pink noise filtered to meet IEC268-5, 6-dB crest factor, 500-hour duration.

## **EdgeMax EM90** proprietary directional loudspeaker





24.0 m (78.7 ft)

Loudspeaker mounting height		m	2.4	2.7	3.0	3.4	3.7	4.0	4.3	4.5	4.9	5.5	6.1
		ft	8	9	10	11	12	13	14	15	16	18	20
Listener ear height	Standing <sup>6</sup>	m	2.6	3.4	4.0	5.0	6.0	7.0	7.6	8.2	9.0	11.0	13.0
		ft	8	11	14	17	19	22	25	27	30	35	40
	Sitting 7	m	4.0	4.6	5.4	6.0	7.0	8.0	8.8	9.4	10.0	12.0	14.0
		ft	12	15	18	20	23	26	29	31	34	40	45

#### USABLE THROW DISTANCE, EM90 & EM180

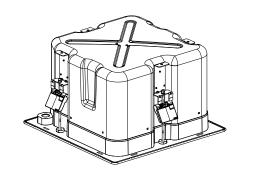
Standing position assumes 1.5 m (5.0 ft) ear height.
 Sitting position assumes 1.1 m (3.5 ft) ear height.

# EdgeMax EM90

proprietary directional loudspeaker

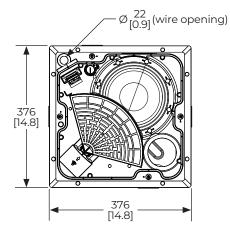
**Dimensions**<sup>8</sup>

EdgeMax EM90

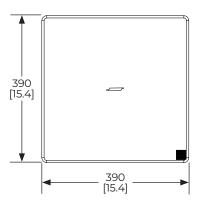


**Bottom View** 

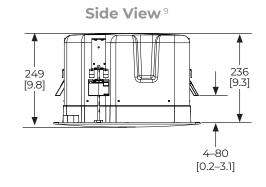
(without grille)



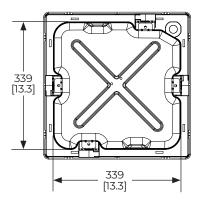
(with grille)



Dimensions are shown in millimeters over inches.
 Dimensions apply to both left and right sides.

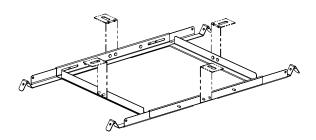


**Top View** 

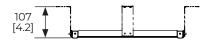


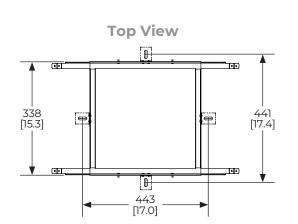
## **EdgeMax EM90** proprietary directional loudspeaker

EdgeMax Tile Bridge (Included)



Front View

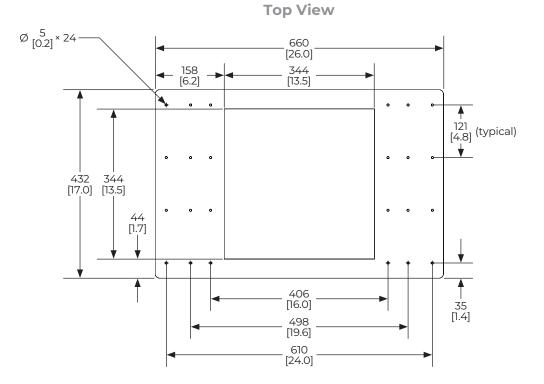




Side View<sup>9</sup>

\_\_\_\_\_ 559–660 [22.0–26.0] (adjustment range)

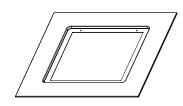
EdgeMax Rough-in Pan



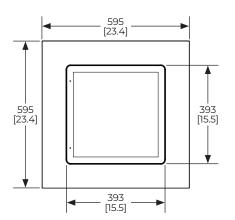
## EdgeMax EM90

proprietary directional loudspeaker

EdgeMax EMCT Ceiling Tile (Americas, 24 × 24 in)

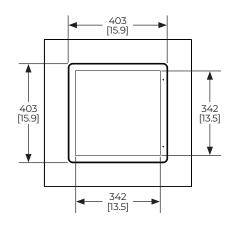




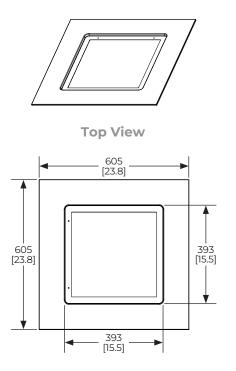


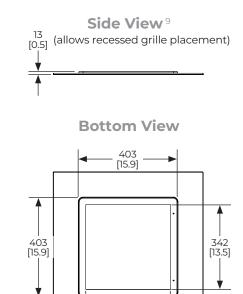


**Bottom View** 



EdgeMax EMCT Ceiling Tile (Europe & Asia Pacific, 600 × 600 mm)





342 [13.5]

EdgeMax and QuickHold are trademarks of Transom Post OpCo LLC. Bose and PhaseGuide are trademarks of Bose Corporation. All other trademarks are the property of their respective owners. Specifications are subject to change. For additional specifications and application information, please visit BoseProfessional.com. © 2024 Transom Post OpCo LLC. All rights reserved. 11/2024