### TECHNICAL DATA

# DesignMax DM2C-LP in-ceiling loudspeaker



A complete loudspeaker assortment to enhance any space, DesignMax loudspeakers offer rich lows, and clear, intelligible highs — along with premium aesthetics that complement any commercial sound installation. The 20-watt DesignMax DM2C-LP loudspeaker makes it easy to bring great sound to tight spaces. Ideal for background music, the DM2C-LP loudspeaker features a 2.25-inch transducer and 85 Hz – 19 kHz frequency range. The in-ceiling DM2C-LP has a low-profile backcan and is installed easily via QuickHold mounting arms.





#### **Key Features**

**Combine DesignMax models to complete any design, big or small** – 12 loudspeakers to mix and match, from 2-inch, low-profile models to 8-inch, high-SPL compression-driver loudspeakers and outdoor-rated options.

**Deliver instantly impressive sound** with custom drivers — no DSP or EQ required. For even better sound, use select Bose Professional DSPs and amplifiers to enable Bose Professional loudspeaker EQ and SmartBass processing, which expands performance and response at any listening level.

Blend with any room design with elegant form factors, minimum-bezel grilles available in black or white, and removable logos.

**Reduce installation time** with the patented QuickHold mounting system, which also reduces strain, hassle, and the chance of product damage.

**Install easily with industry-standard accessories** – all models include Euroblock connectors; in-ceiling models include plenum-rated backcans, tile bridges, and front-access audio wiring that makes installation and troubleshooting easier.

Install in confined ceiling spaces with low-profile backcan measuring just 10 centimeters (3.9 inches) high.

#### **Technical Specifications**

95 - 18,000 Hz	
85 - 19,000 Hz	
150° conical	
140° conical	
AES component test (4)	Bose Professional extended-lifecycle test (5)
20 W	16 W
80 W	64 W
84 dB	84 dB
97 dB	96 dB
103 dB	102 dB
Not Required, Bose Professional EQ voicing and SmartBass processing available	
85 Hz with recommended 24 dB / octave filter	
70V: 1.2, 2.3, 4.5, 9 W, bypass 100V: 2.3, 4.5, 9 W, bypass	
1 x 2.25-inch woofer (57 mm)	
16 ohms (transformer bypass)	
	85 - 19,000 Hz     150° conical     140° conical     AES component test (4)     20 W     80 W     84 dB     97 dB     103 dB     Not Required, Bose Professional EQ voicing and 85 Hz with recommended 24 dB / octave filter     70V: 1.2, 2.3, 4.5, 9 W, bypass     100V: 2.3, 4.5, 9 W, bypass     1 x 2.25-inch woofer (57 mm)

### DesignMax DM2C-LP in-ceiling loudspeaker

PHYSICAL		
Enclosure Material	Engineered plastics front baffle with integrated steel formed backcan	
Grille	Magnetically attached perforated steel, powder-coated finish, paintable, with safety-tether	
Logo	Rotatable, removable	
Color	Black: RAL 9005, White: RAL 9003, Paintable	
Environmental	Indoor only	
Safety Agency	UL-1480A, S5591/ UL Listed, in compliance with UL2043 for plenum-space installation, NFPA70 & NFPA90-A, CE compliant	
Operating Temperature Range	0 °C to 50 °C (52 °F to 122 °F)	
Connectors	Euroblock 6-pin connector with loop-through, front-baffle mounted. Accepts 18 AWG (0.8 mm²) to 14 AWG (2.5 mm²) size wire	
Wire / Conduit Entry	Top and side wire entry point knockouts allow for 9.5 mm (3/8 in) conduit	
Suspension / Mounting	Two (2) QuickHold, spring-loaded mounting arms plus two (2) safety cable tabs	
Product Dimensions (Grille Diameter × Depth)	198 × 110 mm (7.8 × 4.3 in)	
Backcan Dimensions (Diameter × Depth)	155 × 99 mm (6.1 × 3.9 in), low-profile backcan	
Cutout size (Diameter)	165 mm (6.5 in)	
Maximum Ceiling Thickness	39 mm (1.5 in)	
Net Weight, Loudspeaker with grille (single)	1.6 kg (3.6 lb)	
Net Weight, Tile Bridge (single)	0.7 kg (1.6 lb)	
Shipping Weight, Pair	5.9 kg (13.2 lb)	
Included Accessories	Adjustable Tile-Bridge, template	
Optional Accessories	Rough-in 6-pack for new construction	
PRODUCT CODES		
815011-0110	DESIGNMAX DM2C-LP PAIR BLK	
815011-0210	DESIGNMAX DM2C-LP PAIR WHT	

Footnotes

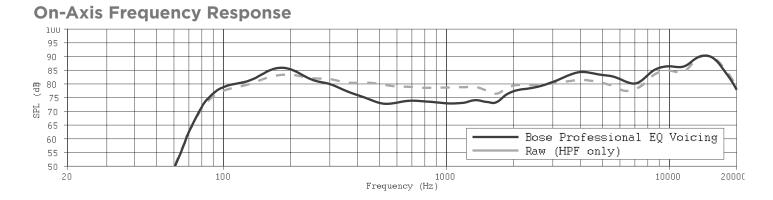
(1) Frequency response and range measured on-axis in half-space environment with Bose Professional EQ voicing

(2) Sensitivity measured on-axis in half-space environment averaged 100 Hz - 10 kHz using recommended High-Pass protection

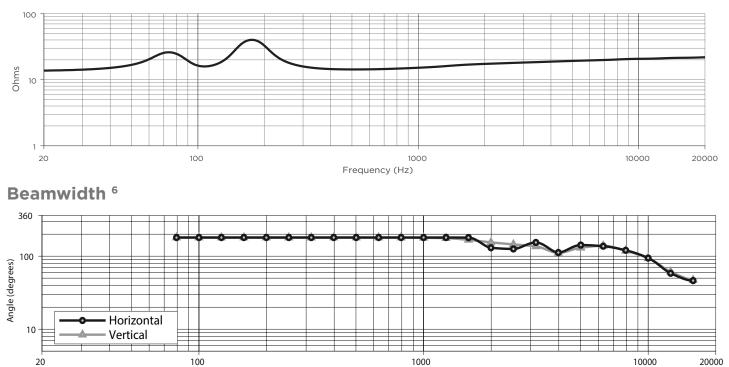
(3) Maximum SPL calculated from sensitivity and power handling specifications, exclusive of power compression.
(4) AES standard 2-hour duration with IEC system noise

(5) Bose Professional extended-lifecycle test using pink noise filtered to meet IEC268-5, 6-dB crest factor, 500-hour duration. (6) Measured in whole-space conditions

## **DesignMax DM2C-LP** in-ceiling loudspeaker



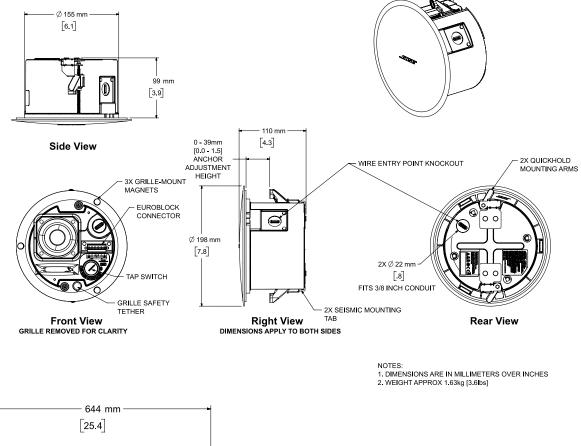
#### Impedance

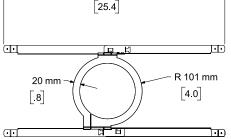


Frequency (Hz)

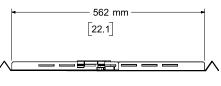
### **DesignMax DM2C-LP** in-ceiling loudspeaker

#### Dimensions









**Front View** 

Bose is a trademark of Bose Corporation.

DesignMax, QuickHold and SmartBass are trademarks of Transom Post OpCo LLC. All other trademarks are the property of their respective owners.

For additional specifications and application information, please visit BOSEPROFESSIONAL.COM. Specifications subject to change without notice. 04/2023