

Key Features

- 90° x 40° coverage for medium-throw applications in auditoriums, worship facilities, performing arts centers, stadiums and arenas
- Mid/high-frequency loudspeaker designed for use in arrays with separate LF augmentation (Bose® MB12 or MB24 bass arrays) or voiceonly applications
- Bose V2 midrange manifold sums output of 2 x 4.5" (114 mm) extended-range cone drivers for lower breakup distortion and improved transient response. Provides a smoother, more natural vocal range compared to single 8" to 12" woofers. The LT 9402 WR loudspeaker utilizes two Bose V2 midrange manifolds
- Bose large-format waveguide provides effective 90° x 40° pattern • control to approximately 250 Hz (horizontal) and 1 kHz (vertical). Minimizes loudspeaker overlap in arrays to reduce comb-filter interference and improve intelligibility



Product Overview

The Bose® LT 9402 WR is a high-output, mid/high-frequency loudspeaker designed for use with other LT loudspeakers to form Coherent Zone arrays in medium to large permanent installations requiring precise coverage and high intelligibility. The large-format waveguide and 90° x 40° pattern provide a cost-effective alternative to multiple-cabinet line arrays for many applications.

Technical Specifications

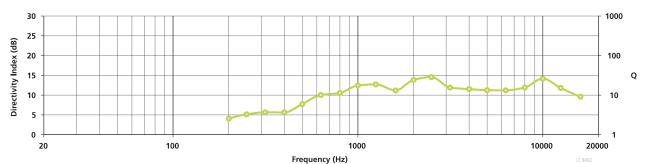
-				
System Performance				
Frequency Response (+/-3 dB) ¹	180 Hz - 16 kHz			
Frequency Range (-10 dB) ¹	150 Hz - 18 kHz			
Nominal Dispersion	90° H x 40° V			
Sensitivity (SPL / 1 W @ 1 m) ²	106 dB SPL			
Maximum SPL @ 1 m ³	127 dB SPL (133 dB SPL peak)			
Crossover Type	Passive, Bi-Amp, Switchable			
Crossover Frequency	1.6 kHz			
Recommended High-Pass Filter	150 Hz with 4th order filter (24 dB / octave)			
Loudspeaker EQ	Required			
	Passive	Bi-Amp		
		Mid	High	
Long-Term Power Handling ⁴	140 W (560 W peak)	140 W (560 W peak)	75 W (300 W peak)	
Nominal Impedance	8 Ω	8 Ω	8 Ω	
Transducers				
Driver Compliment	HF: 3" (76 mm) voice coil compression driver MF: Two (2) Bose V2 midrange manifolds, each with 2 x 4.5" (114 mm) cone drivers			
Physical				
Enclosure	Exterior-grade Baltic birch plywood, 11-ply, 15 mm			
Finish	Two part spray polyurethane coating, black			
Grille	16-gauge perforated stainless steel grille with powder-coated finish and backed with an open-cell foam			
Environmental	Outdoor per IEC 529 IPX55			
Connectors	Two (2) parallel-wired NL4 Neutrik® Speakon® connectors			
Suspension / Mounting	Sixteen (16) points SAE 3/8" - 16 threaded inserts (4 each: top, bottom, sides), stainless steel			
Dimensions	34.6" H x 22.5" W x 27.1" D (879 mm x 572 mm x 688 mm)			
Net Weight	114 lb (51.6 kg)			
Shipping Weight	149 lb (67.3 kg)			
Product Code				
Black	323111-0110			
E. Martine .				

Footnotes:

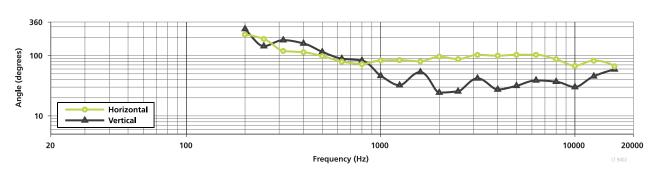
Frequency response and range measured on-axis with recommended active EQ in an anechoic environment.
Sensitivity measured in free field (no boundary-loading gain) with recommended active EQ, referenced to 1W/1m.
Maximum SPL calculated from sensitivity and power handling specifications, exclusive of power compression.
Power handling tested using pink noise filtered to meet IEC 286-5, 6 dB crest factor, 100 hours, with recommended EQ.
LT WR Loudspeaker must be mounted vertically for outdoor installations. Horizontal position (rotated 90 degrees) for indoor installations only.



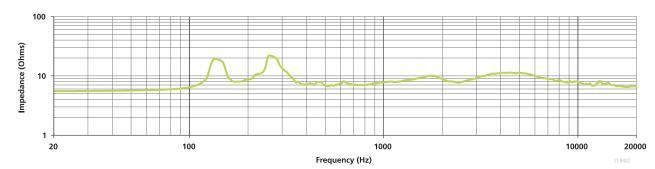
Directivity Index and Q



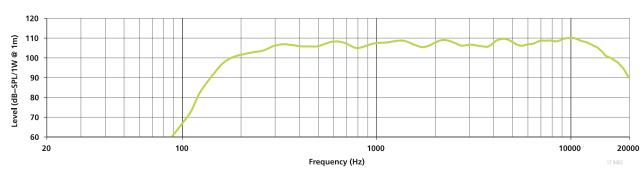
Beamwidth



Impedance



On-Axis Response





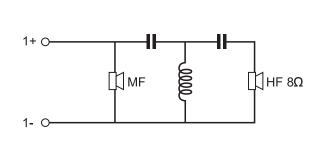


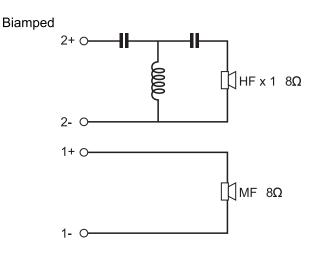




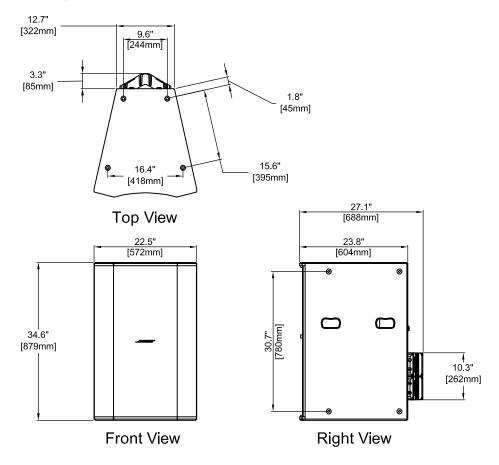
Wiring Diagram

Passive





Mechanical Diagrams





Π

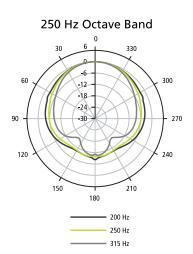
CHNICAL DATA SH

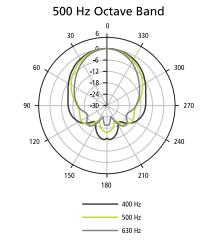
Π

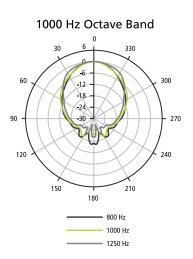


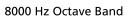


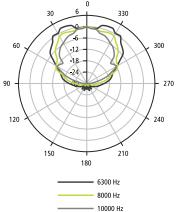
Horizontal Plots



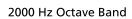


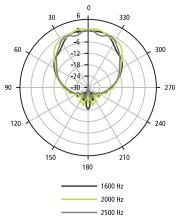


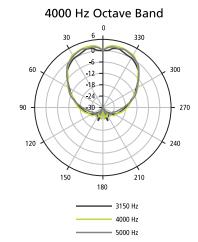




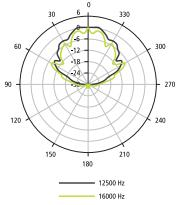
ECHNICAL DATA SHEET











LT 940





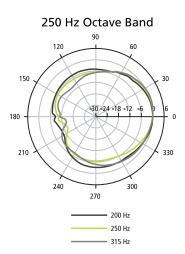
Π

CHNICAL DATA SH

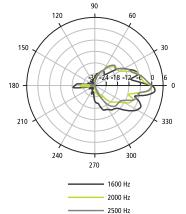
Π

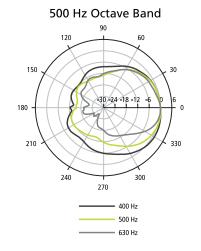
Π

Vertical Plots



2000 Hz Octave Band





4000 Hz Octave Band

90

270

60

300

- 3150 Hz

- 4000 Hz

5000 Hz

24 -18 -10

30

0

330

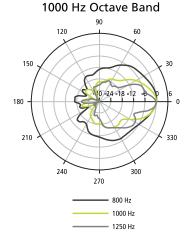
120

240

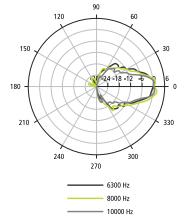
150

180

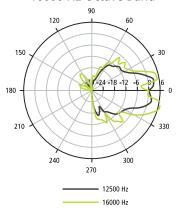
210



8000 Hz Octave Band



16000 Hz Octave Band



LT 940





Architects' and Engineers' Specifications

The 2-way, mid/high-frequency loudspeaker shall contain a 3" (76 mm) diaphragm compression driver and two (2) midrange manifolds, each summing two (2) 4.5" (76 mm) cone drivers in a heat-sink/acoustic summation assembly. The transducers will exit into a large-format waveguide with 90° x 40° nominal beamwidth and effective pattern control to approximately 250 Hz (horizontal) and 1 kHz (vertical). An internal filter network with crossover of 1.6 kHz shall allow passive or bi-amp operation.

On-axis system frequency response shall be 180 Hz to 16 kHz (+/- 3 dB) with recommended crossover and active equalization. The system sensitivity shall be 106 dB SPL with 1 watt input and be capable of producing peak output of 133 dB SPL on axis at 1 meter. In passive mode, the system shall handle 140 watts of amplifier power (IEC 268-5 pink noise, 6 dB crest factor, for 100 hours) and have a nominal input impedance of 8 ohms. In biamp mode, the mid-frequency section shall handle 140 watts of amplifier power and have a nominal input impedance of 8 ohms, while the high-frequency section shall handle 75 watts of amplifier power and have a nominal input impedance of 8 ohms.

The trapezoidal enclosure shall be constructed of void-free, exterior-grade Baltic birch plywood with extensive internal bracing. The enclosure interior shall be treated with wood sealer and the exterior finished with a two-part spray polyurethane coating (Chemthane 7030 or equivalent) to resist weather elements and scuffing. The enclosure shall be covered by a 16-gauge perforated stainless steel grille with powder-coated finish and backed with an open-cell foam. The loudspeaker shall survive water incursion consistent with the IEC 529 IPX5 rating. The enclosure shall have sixteen (16) stainless steel threaded inserts (4 each: top, bottom, sides) that accept standard SAE 3/8"-16 rigging hardware. Inputs shall be two (2) NL4 Neutrik® Speakon® connectors. Loudspeaker dimensions shall be 34.6" x 22.5" x 27.1" (879 mm x 572 mm x 688 mm). Net weight shall be 114 lb (51.6 kg).

The 2-way, mid/high-frequency loudspeaker shall be the Bose® LT 9402 $^{\rm TM}$ WR loudspeaker.

All information subject to change without notice. ® 2012 Bose Corporation All trademarks are those of their respective owners.

