PowerSpace P4150+ versatile power amplifier





Product Overview

The Bose Professional PowerSpace P4150+ amplifier combines power and DSP into a 1RU, four-channel design for quick-turn installations. Part of a comprehensive platform of loudspeakers, controls, and software that help installers deliver premium commercial sound systems efficiently, PowerSpace+ amplifiers feature a guick-setup workflow. An onboard configuration utility and intuitive browser-based UI present common tasks in a logical manner, so you can configure the system faster, reducing installation time while increasing setup accuracy. Once installed, proprietary algorithms offer predictable performance while optional interfaces - such as ControlCenter analog zone controllers — make operation easy for end users. For premium commercial applications, PowerSpace+ models provide amplification and DSP in one integrated, easy-to-configure package.

Applications

Retail stores Restaurants and bars Hospitality venues Conference centers Schools Auxiliary zones

Key Features

150 watts per channel and works seamlessly with Bose Professional loudspeakers, DSPs, and controls to create complete commercial sound systems

Built-in DSP, including SmartBass processing, routing, level control, delays, limiters, Bose Professional loudspeaker EQs, plus input and area EQs

PowerSpace configuration utility facilitates setup with an integrated webserver and intuitive browser-based UI, including real-time control with signal and thermal monitoring

Opti-Voice paging provides a smooth transition between music and announcements

Integrated features to simplify commercial installations: Dedicated input for 600 Ω telephone or mic paging, independent 600 Ω music-on-hold and line-level aux outputs, and a NO/NC mute connection

Load-independent outputs deliver full channel power to either low-impedance loads (4–8 Ω) or high-impedance (70/100V) loads without bridging

I-Share outputs deliver 2X power level into low-impedance (2–4 Ω) or high-impedance (70/100V) loads by combining the current of both channels

Auto-standby mode saves power when audio signal falls below a set threshold after 20 minutes, then wakes when audio returns

Intuitive end-user operation — optional ControlCenter CC-1, CC-2, and CC-3 analog zone controllers provide easy volume control and source selection

PowerSpace P4150+

versatile power amplifier

Technical Specifications

POWER RATING		
Amplifier Power	4 × 150 W (THD+N < 0.04%, 1 kHz, 4–8 Ω, 70/100V)	
I-Share Mode Power	2 × 300 W (2–4 Ω , 70/100V) (each channel pair can be I-Shared)	
Gain (Low-Z mode)	29 dB	
Gain (70V mode)	35 dB	
Gain (100V mode)	38 dB	
AUDIO PERFORMANCE		
Frequency Response	4–8 Ω: 20 Hz – 20 kHz (±1 dB @ 1 W) 70/100V: 20 Hz – 20 kHz (±1 dB @ 1 W) with 50 Hz high-pass filter	
Channel Separation (Crosstalk)	> 80 dB @ 1 kHz, > 65 dB @ 20 kHz	
Dynamic Range	≥ 100 dBA (at rated power)	
INTEGRATED DSP		
A/D and D/A Converters	24-bit / 48 kHz	
Processing Functions	Matrix mixer, loudspeaker EQ, V _{Peak} /V _{RMS} limiters, real-time PEQ, ControlCenter configuration, mute/output polarity inversion	
Audio Latency	< 1 ms (any analog or AmpLink input to loudspeaker output)	
AUDIO INPUTS		
Input Channels	4 balanced, 2 unbalanced	
Connectors	3 × 3-pin Euroblock, 1 × 4-pin Euroblock (supports PTT/VOX dynamic microphone or 600 Ω telephone paging), 2 stereo RCA (internally mono-summed)	
Input Impedance	10 κΩ	
Maximum Input Level	22 dBu (@ 14 dBu sensitivity setting)	
Sensitivity	-10 dBV / 4dBu / 14 dBu	
AUDIO OUTPUTS	LOUDSPEAKER	AUXILIARY
Outputs	4	2
Connectors	8-terminal block	3-pin Euroblock (600 Ω music-on-hold, line level)

For additional specifications and application information, please visit BoseProfessional.com. Specifications subject to change without notice. 09/2023

PowerSpace P4150+

versatile power amplifier

INDICATORS AND CONTROLS		
Power LED	Solid white: power is on. Blinking white: unit is in auto standby mode. Solid red: power supply fault. Blinking Red: thermal fault.	
Input Signal LED	Green: signal present. Amber: input is near clipping. Red: input is clipping.	
Output Limit LED	Amber: amplifier limiting an output. Blinking red: amplifier muted. Solid red: amplifier or thermal fault.	
Controls, Front Panel	Power on/off	
Controls, Rear Panel	RJ-45 remote input for ControlCenter CC-1, CC-2 and CC-3 zone controllers, mute, output attenuators	
ELECTRICAL		
Mains Voltage	100 VAC – 240 VAC (±10%, 50/60 Hz)	
AC Power Consumption	120 VAC – 230 VAC, 25 W (auto standby), 325 W (max)	
Mains Connector	Standard IEC (C14)	
Protections	V _{Peak} /V _{RMS} limiters, high temperature, output short, extra high frequency (EHF), excessively low or high AC line voltage	
PHYSICAL		
Operational Temperature Range	0 °C to 40 °C (32 °F to 104 °F)	
Storage Temperature Range	-40 °C to 70 °C (-40 °F to 158 °F)	
Dimensions (H × W × D)	44 mm × 483 mm × 420 mm (1.7 in × 19.0 in × 16.5 in)	
Net Weight	6.6 kg (14.6 lb)	
Shipping Weight	8.6 kg (19.0 lb)	
Cooling System	Microprocessor-controlled variable-speed fans, front-to-back air flow	

For additional specifications and application information, please visit BoseProfessional.com. Specifications subject to change without notice. 09/2023

PowerSpace P4150+

versatile power amplifier

Front Panel



1. Power switch - In/Out standby mode

2. Power LED

Solid white LED indicates power is on. Blinking white LED indicates the unit is in auto standby mode.

Solid red LED indicates a power supply fault. Blinking red LED indicates a thermal fault.

3. Input 1, 2, 3, 4 signal LED – Each LED operates independently:


Green LED indicates signal is present. Amber LED indicates signal is near clipping. Red LED indicates clipping. 4. Output 1, 2, 3, 4 limit LED – Each LED operates independently:

LED is amber when the amplifier is limiting the corresponding output due to exceeding the outputs' $\rm V_{Peak}$ or $\rm V_{RMS}$ limits.

LEDs will display solid red if an amplifier fault is detected.

LEDs will blink red when all outputs are muted.

Rear Panel



- 1. Output attenuation 1, 2, 3, 4 Output attenuators for each output. Turn the controls clockwise to decrease attenuation and counter-clockwise to increase attenuation.
- 2. ControlCenter RJ-45 input connector for Bose Professional ControlCenter CC-1, CC-2, CC-3 analog zone controllers or CV41 4-to-1 converter only.
- **3.** Mute Contact closure connection where a short across the mute connector will mute all outputs. Mute polarity can be inverted by a DIP switch.
- 4. **Output** 8-terminal block connector for loudspeaker connections. Each channel can deliver up to 150 watts regardless of load into 4Ω , 8Ω , 70V, or 100V. Each output pair can be I-Shared.

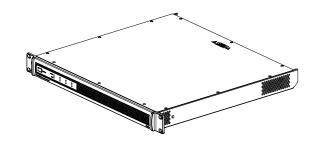
- 5. Ethernet Connect amplifier to a switch or laptop Ethernet port to configure via the web-based configuration utility.
- 6. Music-on-hold Dedicated 600 Ω music-on-hold interface.
- 7. Auxiliary output Line-level auxiliary output.
- 8. Input Inputs 1 and 2 support balanced line-level inputs (Euroblock) or unbalanced inputs (stereo RCA). Inputs 3 and 4 are balanced inputs, and Input 4 also supports either a 600 Ω telephone paging input or a PTT/VOX dynamic microphone input.
- 9. AC inlet Removing the AC cord when the amplifier is on is equivalent to powering down using the front panel power switch and is an acceptable power-down method.

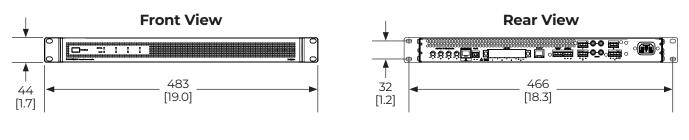
For additional specifications and application information, please visit BoseProfessional.com. Specifications subject to change without notice. 09/2023

PowerSpace P4150+

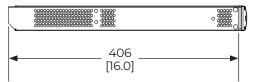
versatile power amplifier

Mechanical Diagrams¹

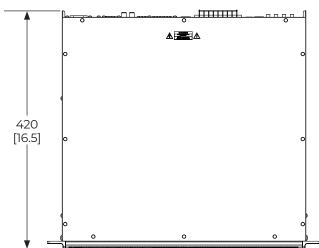




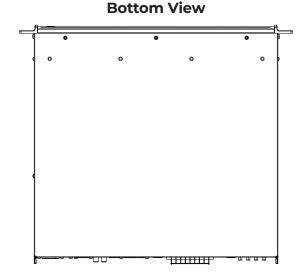
Left View







Right View



1. Dimensions are shown in millimeters over inches.

PowerSpace, Opti-Voice, and SmartBass are trademarks of Transom Post OpCo LLC. Bose is a trademark of Bose Corporation. All other trademarks are the property of their respective owners. ©2023 Transom Post OpCo LLC. All rights reserved.

For additional specifications and application information, please visit BoseProfessional.com. Specifications subject to change without notice. 09/2023

5