F1 Subwoofer

Product Overview

With 1,000 watts of power, the Bose F1 Subwoofer packs all the performance of a larger bass box into a more compact design that's easier to carry and fits in a car. A mounting stand for the Bose F1 Model 812 Flexible Array Loudspeaker is integrated right into the body of the subwoofer, so you always know where it is, making setup fast and easy. The stand even includes cable channels to neatly hide the wires, giving your system a clean, professional look. And now getting your unit to the venue is easier, too. The F1 Subwoofer features strategically placed handles for easy transport.

Key Features

1,000 watts allow the Bose FI Subwoofer to pack all the performance of a larger bass box into a more compact design that's lighter and easier to carry than conventional subwoofers

Two 10-inch high-excursion drivers built into a compact enclosure that is light and easy to transport

Polarity switch to adjust polarity of subwoofer. Selections are NORM and REV. Reversing polarity allows for easy correction of low-frequency overlap between the main loudspeaker and subwoofer.

Line output EQ sets the F1 Subwoofer's output to a highpass filter or full range, which allows for easy crossover selection when used with a main loudspeaker.

F1 Model 812 extension bracket is a unique bracket integrated into the subwoofer. This bracket can be raised and lowered by the end user, allowing the F1 Model 812 loudspeaker to be safely mounted to the subwoofer. The bracket eliminates the need for a conventional pole mount or tripod stand.



Applications

Bands of all styles Solo musicians Mobile DJs Houses of worship Schools and universities Resorts and hospitality venues Business presentations

For additional specifications and application information, please visit Bose.com. Specifications subject to change without notice. 06/2023




F1 Subwoofer

Technical Specifications

SYSTEM PERFORMANCE	
System Type	Self-powered
Frequency Response (–3 dB)	40 Hz – 250 Hz
Frequency Range (–10 dB)	38 Hz – 250 Hz
Nominal Dispersion	Omni-directional
Maximum SPL @1 m	130 dB-SPL (peak 6 dB CF)
Crossover Frequency	40 – 100 Hz Butterworth bandpass, 100 Hz 4 th -order Butterworth HPF at Line Out
AMPLIFICATION	
System Power	1000 W
Distortion at Rated Power	0.1% max (30 Hz – 15 kHz)
System Limiter	Dynamic limiter
Power Indicator	Blue LED (system on)
TRANSDUCERS	
Driver Compliment	2 × 10-in high-excursion drivers
CHANNELS	
Channels 1/2	
Signal Indicators	Power/fault, limit, front LED, signal input
Input Connections	2 XLR-¼-in combo
Controls	Volume level, front LED function select, power on/off, polarity select, line output EQ
ADDITIONAL CONNECTIO	NS
Line Output	XLR balanced
AC Mains	IEC connector
PHYSICAL	
Enclosure	Wood cabinet with high-impact composite endcaps
Grille	Powder-coated perforated steel grille
Dimensions (H × W × D)	688 × 410 × 449 mm (27.0 × 16.1 × 17.6 in)
Net Weight	24.9 kg (55.0 lb)
POWER SUPPLY VOLTAGE	:S
Universal	AC power rating: 100–240 V, 50/60 Hz, ±20%, 200 W max

For additional specifications and application information, please visit Bose.com. Specifications subject to change without notice. 06/2023

F1 Subwoofer



Front Panel

- FRONT LED: Selector switch that controls LED POWER enables LED to indicate power status LIMIT enables LED to indicate limiting OFF turns off LED
- 2. **POWER/FAULT:** Indicates power/fault status
 - Blue = power on
 - Red = fault condition
- 3. LIMIT: Amber = system limiting
- 4. SIGNAL/CLIP: Displays the input signal status in color

Green = signal present

Red = signal clipping

- 5. VOLUME: Adjusts output volume
- 6. LINE OUTPUT EQ

THRU passes input signal to the output with no filtering

HPF passes input through a high-pass filter

7. POLARITY

NORM allows normal operation

REV removes low-frequency overlap with the F1 Model 812 loudspeaker

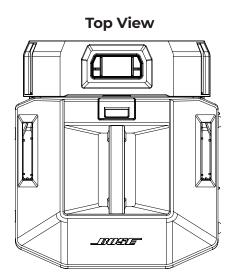
- 8. LINE OUTPUT 1/2: Provides a balanced line output signal that can be sent to a powered loudspeaker or additional subwoofer
- 9. LINE INPUT 1/2: Combination XLR or ¼-in connector that accepts line level inputs
- 10. AC: Input connector
- 11. **POWER:** On/off switch

For additional specifications and application information, please visit Bose.com. Specifications subject to change without notice. 06/2023

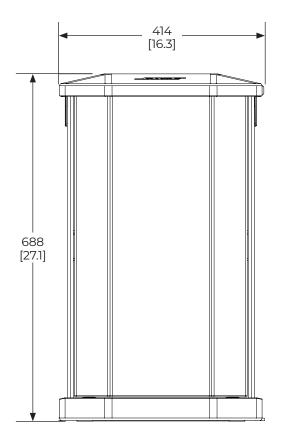
Bose.com

F1 Subwoofer

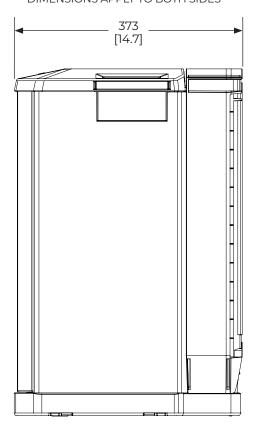
Mechanical Diagrams¹



Front View



Right View DIMENSIONS APPLY TO BOTH SIDES



1. DIMENSIONS ARE SHOWN IN MILLIMETERS OVER INCHES.

Bose is a trademark of Bose Corporation. All other trademarks are the property of their respective owners.

For additional specifications and application information, please visit Bose.com. Specifications subject to change without notice. 06/2023